
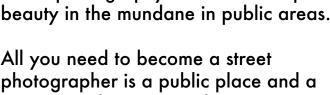
Ultimate Beginner's Guide to Smartphone Street Photography





camera to document with. If you are interested in starting street

photography but do not have a fancy

camera to shoot with, just use your smart phone. In fact, using a smartphone is one of the best cameras for street photography.

phone as your camera and the basics to get started!

Here's why you should use your smart-

SMARTPHONE CAMERA PROS & CONS

Compact Not great for Always with you shooting at

Save money instead of buying new gear Inconspicuous Unintimidating Easy to use

Decent image

quality

Lightweight

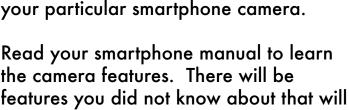
Before Shooting

1. Know Thy Phone:

Not top image

night/low light

Can't show off with



Install A Third Party Camera App:

App Suggestions:

your images.

droid)

lens.

help you while taking photos.

greater control like a traditional camera, install a third party camera app.

If you are not satisfied if your default smartphone camera app or would like

Learn the strengths and weaknesses of

VSCO Free (ios/android) ProCamera \$4.99 (ios) **Camera FV-5** \$3.95 (android)

3. Install Post-Processing App:

To get the best results for your smartphone photos, you need to post-process

App Suggestions: VSCO Free (ios/android) Preset A6

Adobe Lightroom Free 30 day trial (ios/an-

Snapseed Free (ios/android)

4. Clean It: Clean your camera lens with a microfiber cloth to remove all the fingerprints and built up grime.

You'll be surprised how much better quality your photos will be after cleaning your

While Shooting Don't Rely On Auto Mode:

Know when to override auto mode

Learn when to manually control white balance, exposure, and shutter speed.

Do not use the zoom on your smartphone because the quality of the image is drasti-

depending on the situation.

2. Use Your Feet To Zoom:

cally reduced.

Because smartphone cameras suffer in low light conditions, concentrate on photographing in good lighting.

Instead, just walk up closer.

3. Good Lighting Is Key:

Good Lighting Suggestions:

Through Windows

Golden Hour (Sunrise/Sunset)

4. Block Distractions Out: When using your phone for shooting photography, turn airplane mode on to

Don't take yourself or your photography

Feel free to experiment and to explore

Take as many photos as you want and

save battery life and to block out

unnecessary distractions.

5. Have Fun:

too seriously.

photographic opportunities that interests you.

whenever you want.

Resources "Ultimate Beginner's Guide to Mastering Photography":

and knowledge to reach your full potential as a photographer. Eric Kim is offering "Ultimate Beginner's Guide to Mastering Photography", a complete online video course through

Enter limited promo code: JUSTSHOOTIT

7 Benefits of Shooting Street Photography

Learn indepth photographic techniques

The Ultimate Beginner's Guide to iPhone/Smartphone Photography

Udemy.

3. Eric Kim Forum:

photographers.

Join the community!

Street Photography by Eric Kim

With a Smartphone

2. Eric Kim Blog:

for your discount today.

Upload your photos and get constructive

feedback from a community of supportive